

SBS Wireless Modules

Individual Cell Monitors (Accessory for Compatible Battery Capacity Testers)

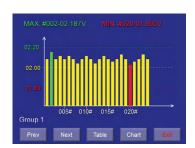


During capacity testing, the wireless modules measure each cell's voltage and wirelessly send the data back to the paired load bank. All voltage values are displayed on the load bank's LCD screen and listed in the test report, which is created with the computer software. Wireless modules make it easy to locate failed or problematic cells in the battery bank.

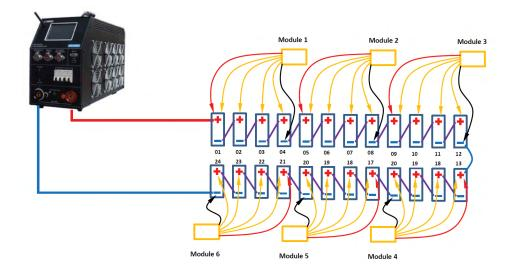
Features

- · Real-time cell voltage measurement during discharge test
- Advanced technology that wirelessly communicates readings between modules and load bank
- Wide range for 1.2/2V or 2/6/12V battery applications
- One module supports voltage measurements for up to 4 cells
- Supports monitoring up to 120 cells/batteries in a single test
- · Protective storage included

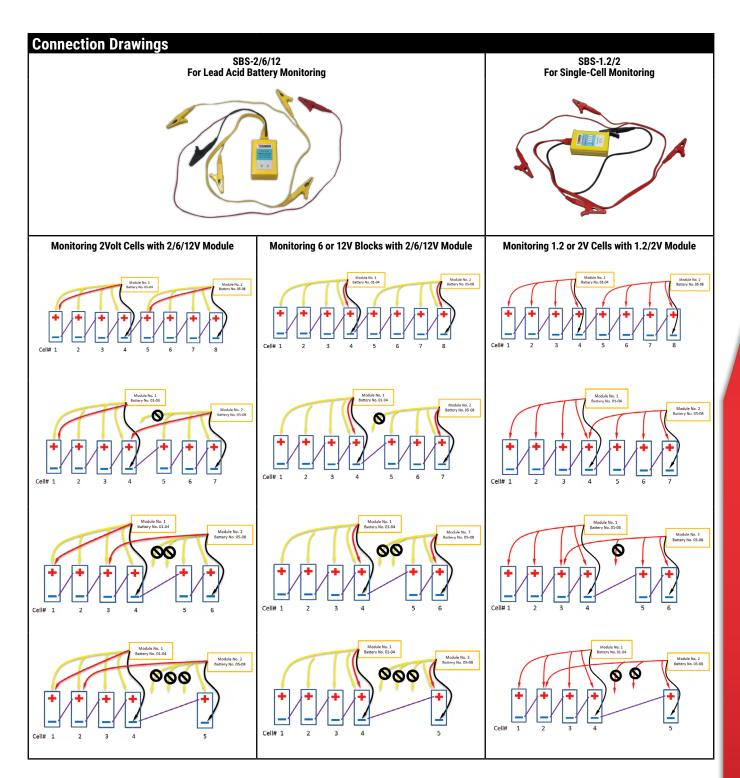




Voltage bar chart on load bank screen



Specifications				
Туре	SBS-2/6/12	SBS-1.2/2		
Support Cell Voltage	2/6/12V	1.2/2V		
Wires	Six (1 Red, 1 Black, 4 Yellow)	Five (4 Red, 1 Black)		
Power Supply Wire	Red & Black Operating Voltage: 5–24 V Max. Voltage: <400V	Red No. 1 & Black Operating Voltage: 3.5–20 V Max. Voltage: <60V		
Measure Voltage Range	0-16 V for each channel	0-5 V for each channel		
Accuracy and Resolution	≤±0.5%, 0.01 V	≤±0.5%, 0.01 V		
Dimensions / Weight	3.9 x 2.6 x 1.3 in. (100 x 65 x 32 mm) / 0.66 lb. (0.3 kg)			
Operation Temp. / Storage Temp. / Humidity	23° to 122° F (-5° to 50° C) / -40° to 158° F (-40° to 70° C) / 5% - 95% RH			



Wireless Load Bank Module Kits Ordering Information				
Battery Type	DC Voltages of Systems	Module Package(s)	Qty. of Modules	
	to be Tested	Required (Part No.)	(+2 spares)	
Lead Acid Only (2/6/12V)	12-125 Vdc	MODULE-2/6/12-15	15	
	12-250 Vdc	MODULE-2/6/12-30	30	
NiCd/Single Cell LA Only (1.2/2V)	12-125 Vdc	MODULE-1.2/2-25	25	
	12-250 Vdc	MODULE-1.2/2-30	30	